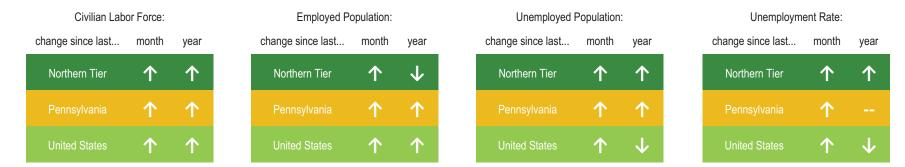
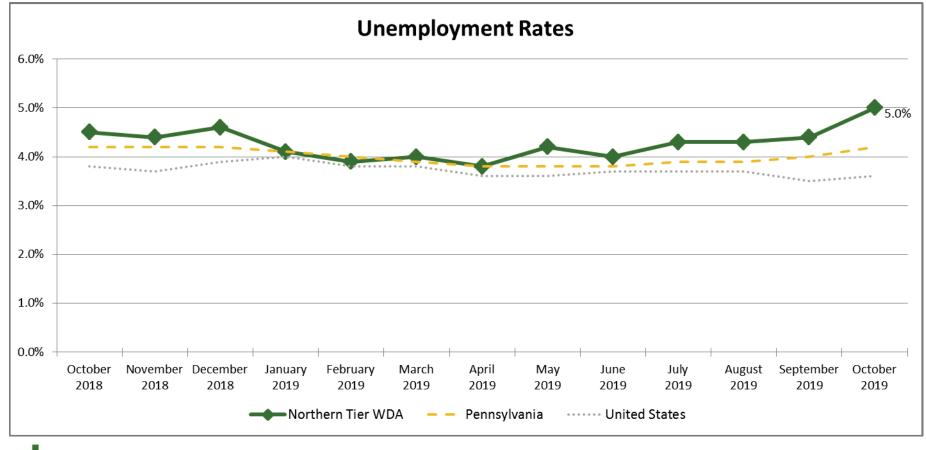
Northern Tier Labor Market Status Report -- October 2019





312 Main Street northern tier Towanda, PA 18848 570.265.1515 (P) 570.265.7585 (F) development www.northerntier.org

regional

planning &

commission

Preliminary October 2019 seasonally adjusted data (downloaded November 2019)

Provided by the Center for Workforce Information and Analysis (CWIA), Pennsylvania Department of Labor and Industry. CWIA is not liable for the content as presented nor does CWIA necessarily endorse the statements made herein.

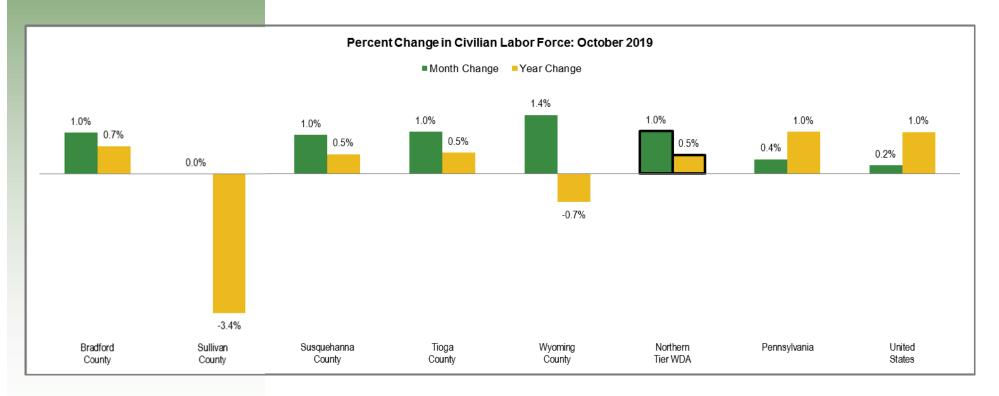
October 2019

Civilian Labor Force

| Bradford County | 29,600 |
|--------------------|--------|
| Sullivan County | 2,800 |
| Susquehanna County | 21,000 |
| Tioga County | 19,500 |
| Wyoming County | 14,000 |
| | |

The labor force is comprised of individuals who are working, waiting for a layoff to end, or are actively seeking work. The graph below highlights changes in the civilian labor force as a percentage of the area's total civilian labor force.

| | | Change Since | |
|---------------|--------------|----------------|--------------|
| | October 2019 | September 2019 | October 2018 |
| Northern Tier | 87,000 | 900 | 400 |
| Pennsylvania | 6,516,000 | 23,000 | 67,000 |
| United States | 164,364,000 | 325,000 | 1,670,000 |





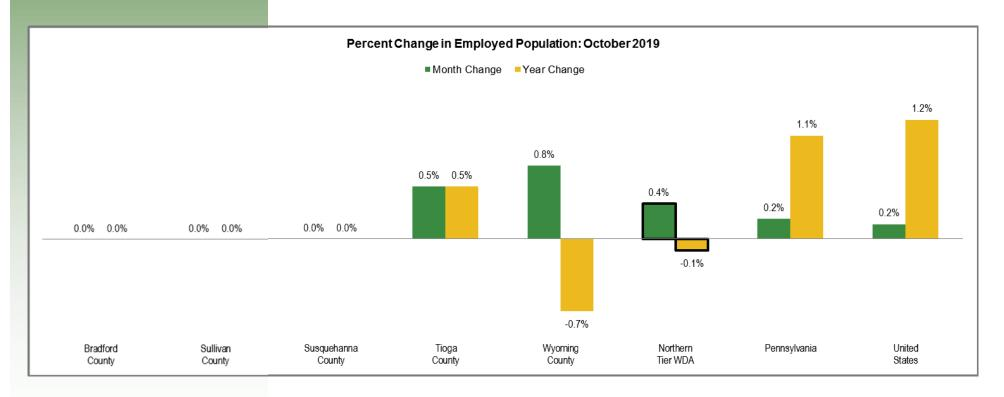
Preliminary October 2019 seasonally adjusted data (downloaded November 2019) Provided by the Center for Workforce Information and Analysis (CWIA), Pennsylvania Department of Labor and Industry. CWIA is not liable for the content as presented nor does CWIA necessarily endorse the statements made herein.

Employed Population

| Bradford County | 28,100 |
|--------------------|--------|
| Sullivan County | 2,700 |
| Susquehanna County | 20,000 |
| Tioga County | 18,500 |
| Wyoming County | 13,300 |
| | |

The employed population includes individuals who are working. The graph below highlights changes in employment as a percentage of the area's total employment.

| | | Change Since | |
|---------------|--------------|----------------|--------------|
| | October 2019 | September 2019 | October 2018 |
| Northern Tier | 82,600 | 300 | -100 |
| Pennsylvania | 6,245,000 | 13,000 | 66,000 |
| United States | 158,510,000 | 241,000 | 1,928,000 |





Preliminary October 2019 seasonally adjusted data (downloaded November 2019) Provided by the Center for Workforce Information and Analysis (CWIA), Pennsylvania Department of Labor and Industry. CWIA is not liable for the content as presented nor does CWIA necessarily endorse the statements made herein.

Unemployed Population

| Bradford County | 1,400 |
|--------------------|-------|
| Sullivan County | 100 |
| Susquehanna County | 1,000 |
| Tioga County | 1,100 |
| Wyoming County | 700 |
| | |

The unemployed population is made up of individuals who are not working, but are waiting for a layoff to end or are actively seeking work. The graph below highlights changes in unemployment as a percentage of the area's total unemployment.

| - | | Change Since | |
|---------------|--------------|----------------|--------------|
| | October 2019 | September 2019 | October 2018 |
| Northern Tier | 4,300 | 500 | 400 |
| Pennsylvania | 271,000 | 11,000 | 1,000 |
| United States | 5,855,000 | 86,000 | -257,000 |

Percent Change in Unemployed Population: October 2019 Month Change Year Change 25.0% 16.7% 16.7% 13.2% 11.1% 10.0% 10.0% 0.3% 7.7% 4.2% 1.5% 0.4% 0.0% 0.0% 0.0% -4.2% Bradford United Sullivan Susquehanna Tioga Wyoming Northern Pennsylvania County County County County County Tier WDA States



Preliminary October 2019 seasonally adjusted data (downloaded November 2019) Provided by the Center for Workforce Information and Analysis (CWIA), Pennsylvania Department of Labor and Industry. CWIA is not liable for the content as presented nor does CWIA necessarily endorse the statements made herein.

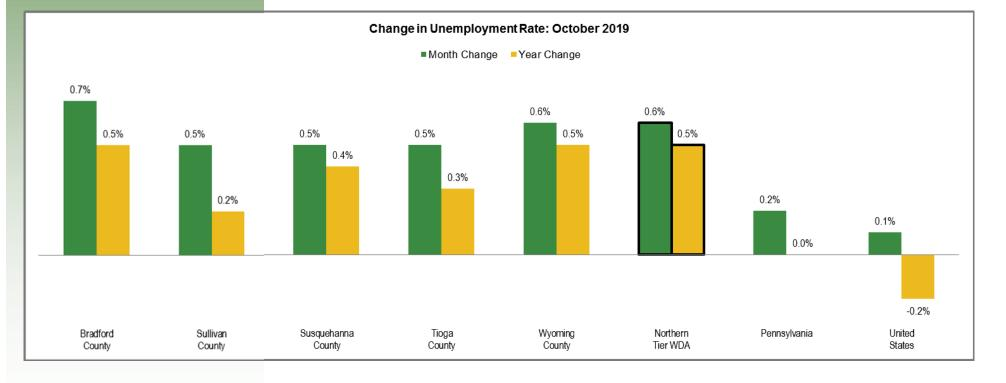
Prepared by the Central Pennsylvania Workforce Development Corporation (CPWDC)

October 2019

Unemployment Rates

| | October 2019 | September 2019 | October 2018 |
|--------------------|--------------|----------------|--------------|
| Bradford County | 4.9% | 4.2% | 4.4% |
| Sullivan County | 5.1% | 4.6% | 4.9% |
| Susquehanna County | 4.5% | 4.0% | 4.1% |
| Tioga County | 5.5% | 5.0% | 5.2% |
| Wyoming County | 5.2% | 4.6% | 4.7% |
| Northern Tier | 5.0% | 4.4% | 4.5% |
| Pennsylvania | 4.2% | 4.0% | 4.2% |
| United States | 3.6% | 3.5% | 3.8% |

The unemployment rate represents the proportion of individuals in the civilian labor force who are not working, but are waiting for a layoff to end or are actively seeking work. The graph below highlights changes in unemployment rates.



312 Main Street Towanda, PA 18848 570.265.1515 (P) 570.265.7585 (F) www.northerntier.org

Preliminary October 2019 seasonally adjusted data (downloaded November 2019) Provided by the Center for Workforce Information and Analysis (CWIA), Pennsylvania Department of Labor and Industry. CWIA is not liable for the content as presented nor does CWIA necessarily endorse the statements made herein.

Prepared by the Central Pennsylvania Workforce Development Corporation (CPWDC)